



TO: SERVICE MANAGER ☐ TECHNICIANS ☐ PARTS MANAGER ☐ **Revised May 1997**

No. 95-1

Alpha One Generation II Upper Gears

Models

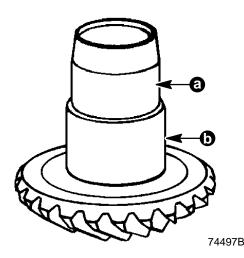
ALPHA ONE GENERATION II DRIVES

Identification

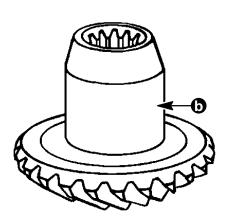
When the Alpha One Generation II was first produced, the driven gear, shown in (Figure 1) following, had the longer shank at the base of the gear like the <u>original Alpha One</u>. The replacement Gear Kit for both Alpha One and Alpha One Generation II contains this style of gear.

The gear illustrated in (<u>Figure 2</u>) is a production gear for the current Alpha One Generation II drive shaft housing and is not sold separately, if you have saved one from a previous gear change it will only work in the Alpha One Generation II housing, and not in the original Alpha One.

Either gear (Figure 1 or Figure 2), will fit into the Alpha One Generation II upper drive shaft housing.







74497A

Figure 2

Service Replacement gear for Alpha One and Alpha One Generation II

a - Oil Seal Surface

b - Bearing Surface

NOTE: See back side of page.

Production style gear used in Alpha One Generation II <u>Only</u>

Gear Figure	For Use In	Drive Shaft Housing Figure
1		3 and 4
2	+	4 Only

Printed in U.S.A.

(OVER)

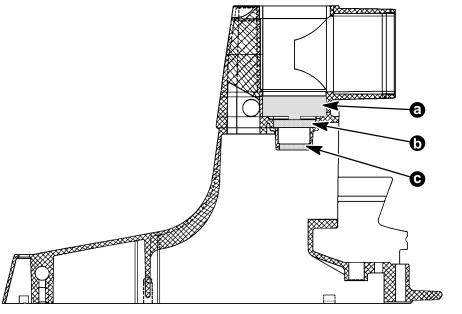
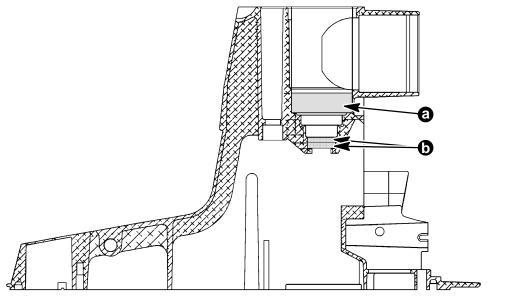




Figure 3 Alpha One Drive shaft Housing Oil seal Location

- a Bearing Cup
- b Oil Seal
- c Grease Seal



75589

Figure 4 Alpha One Generation II Drive shaft Housing Oil seal Location

a - Bearing Cup