MERCURY Service bulletin

No. 2001-17

■ WARRANTY INFORMATION

✓ SERVICE INFORMATION

Bravo Gear Change

Models

ALL Bravo One / Two and Three Including Bravo One XZ (Excluding the Bravo XR)

Situation

The Bravo driveshaft housing gears and kits available from Mercury Precision Parts / Quick-silver are being replaced by the current production gear sets used in the Bravo 2000 series drive units. They will be supplied in complete installation kits that include the pinion gear, both driven gears, and the cone clutch and other required parts. All of the parts from the kits must be used to properly complete the installation of the new gear kit.

Part Required

Bravo Replacement Gear Set and Thrust Bearing Shim Races

Use the following charts when replacing driveshaft housing gear kits and thrust bearing shim races. The new replacement gear kits require shims, to be ordered separately.

Specifications

NOTICE
The number stamped on the housing will now correspond to thinner shims. Refer to
the table for specific information

If the Thrust Bearing Shim Race used with old gear Set is:		Order one of the Bearing Shim Ra Replacement ge	ace sets for		
Part Number	Shim Race Size		Part Number	Shim Ra	ace Size
23-87560091	.091 in.	2.31 mm	23-861782051	.051 in.	1.29 mm
23-87560094	.094 in.	2.39 mm	23-861782054	.054 in.	1.37 mm
23-87560097	.097 in.	2.46 mm	23-861782057	.057 in.	1.45 mm

Replacement Gear Sets for (S/N 0K091000 and Above)				
Gear Set	43-883473A3	replaces	43-807436A6 / 43-807436A7 and 43-856184A1	
Gear Set	43-883476A3	replaces	43-807438A5 / 43-807438A6 and 43-856186A1	
Gear Set	43-883479A3	replaces	43-807437A5 / 43-807437A6 and 43-856188A1	

Replacement Gear Sets for (S/N 0F730000 and Below)				
Shift Upgrade Gear Kit	43-883473A4	replaces Shift Upgrade Kit	43-807436A1	
Shift Upgrade Gear Kit	43-883476A4	replaces Shift Upgrade Kit	43-807438A1	
Shift Upgrade Gear Kit	43-883479A4	replaces Shift Upgrade Kit	43-807437A1	

Pinion Gear Replacement

The following gasoline engine replacement pinion gears, previously sold separately, will be made N.L.A. Pinion gears will only be available as part of a gear set. See the following chart for ordering information.

Old Pinion Gear Number	Replacement Gear Sets		
	For S/N 0K091000 and Above	For S/N 0F730000 and Below	
43-826642T (32 / 27 tooth count)	43-883473A3	43-883473A4	
43-815661T (29 / 27 tooth count)	43-883476A3	43-883476A4	
43-818664T (30 / 23 tooth count)	43-883479A3	43-883479A4	

Replacement Gear Set Parts List

43-883473A4, 43-883476A4, 43-883479A4

Description	Qty.	Part Number
Bearing/Gear/Clutch Assembly	1	
Gear Tooth Count 32 / 27		43-883473A4
Gear Tooth Count 29 / 27		43-883476A4
Gear Tooth Count 30 / 23		43-883479A4
Yoke and Cam Assembly	1	806552A2
Shift Shaft	1	12711
Screw	2	10-38615
Thrust Bearing	2	31-861787
Needle Bearing Race	2	31-861791
Upper Drive Shaft	1	45-812773T

43-883473A3, 43-883476A3, 43-883479A3

Description	Qty.	Part Number
Bearing/Gear/Clutch Assembly	1	
Gear Tooth Count 32 / 27		43-883473A3
Gear Tooth Count 29 / 27		43-883476A3
Gear Tooth Count 30 / 23		43-883479A3
Garter Spring	2	24-93505
Thrust Bearing	2	31-861792
Needle Bearing Race	2	31-861791
Thrust Bearing	2	31-861787

Torque Specifications

Description	Nm	lb-in.	lb-ft
Retainer Nut	271		200
Shift Cam Cap Screw	13	110	
Shift Linkage Cap Screw	13	110	
Top Cover Screws	27		20
Rear Cover Screws	27		20

Lubricants / Sealants / Adhesives

Description	Where Used	Part Number
3M Brand Adhesive	O-rings	92-86166Q1
Loctite 271	Shift Cam Cap Screw, Shift Linkage Cap Screw	92-809820
Quicksilver Needle Bearing Assembly Lubricant	Needle Bearings	92-82565A1
Quicksilver High Performance Gear Lube (Use On All Bearings and Bearing Surfaces	Bearings and Bearing Surfaces	92-850743A1
Quicksilver Special Lubricant 101	Retainer Nut, Gear Faces, ID of Screw Recess	92-13872A1

Special Tools

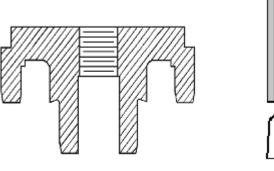
Description	Part Number
Puller Jaws	
Puller Guide	91-90244A1
Puller Bolt	91-90244A1
Driver Guide	
Shift Handle Tool	91-17302
Stand	91-17301A1
Screw	91-90775
Puller Guide	91-90774
Driver Head (S/N 0M099999 and Below)	91-864220
Driver Head (S/N 0M100000 and Above)	91-862530

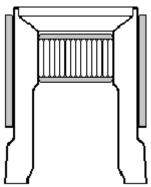
Tools Required

The following illustrations show the proper installation tool and the positioning of the sleevebearing race on the bearing chimney in the drive shaft housing and top cover for all Bravo drives, excluding the Bravo One XR.

Bearing driver 91-864220 is required to install and properly place the sleeve bearing in all 1999 and Prior Bravo drive units when installing any 43-883473A3 / 43-883476A3 /43-883479A3 gear and clutch kit or 43-883473A4 /43-883476A4 and 43-883479A4 Shift upgrade gear kit.

NOTE: All A3 and A4 kits require a shim change per the cross-reference list on page one of this bulletin.



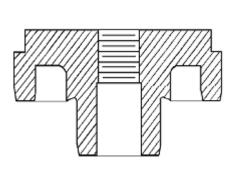


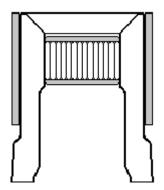
78336

91-864220

Bearing driver 91-862530 is required when installing the sleeve bearing in all Bravo 2000 series drive units for gear kits 43-883473A1 / 43-883476A1 / 43-883479A1 or 43-883473A2 / 43-883476A2 / 43-883479A2.

NOTE: All A1 and A2 kits will use the original shims from the drive shaft housing that are currently installed.





78337

91-862530

IMPORTANT: Follow the Installation procedures in your Instruction booklet and/or your Bravo service manual for proper installation and assembly.