

service bulletin

TO: SERVICE MANAGER ☐ PARTS MANAGER ☐

MECHANICS □

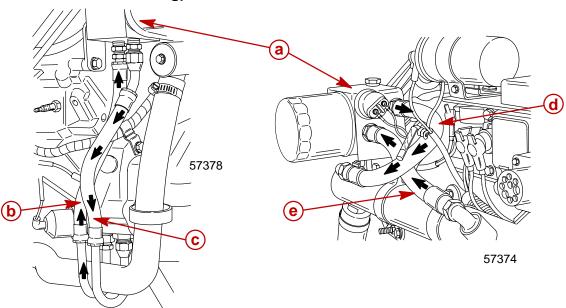
No. 98-7

Oil Line Routing on Hi-Performance MerCruiser Engines with Remote Oil Filter & Oil Thermostat

Models Affected: Engines With Oil Thermostat or Thermostat Kit HP 425, HP 465, HP 500, HP 500 Bulldog, 500 EFI, HP 525 SC, HP 600 SC and HP 800 SC

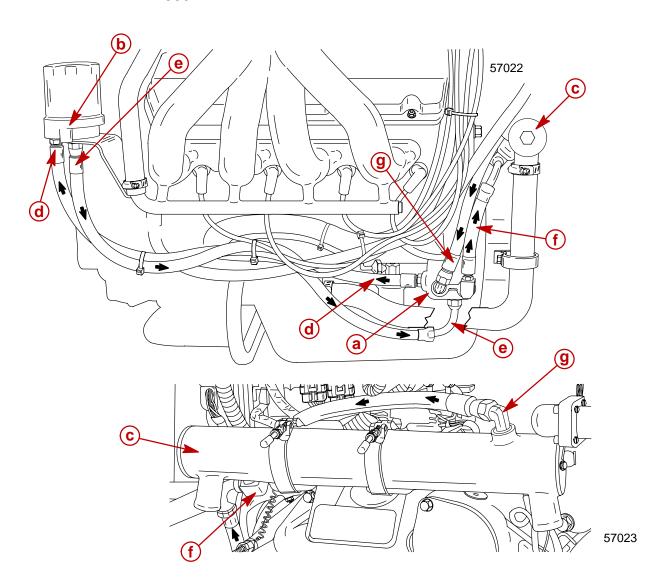
Oil line routing on MerCruiser Hi-Performance engines with remote oil filter and oil thermostat is important for proper thermostat function. Install oil lines in accordance with the following illustrations.

All Hi-Performance MerCruiser Engines Except 500 EFI (See page 2 for 500 EFI oil line routing)



- a Remote Oil Filter & Thermostat Housing
- **b** Oil Out of Engine and Into the Thermostat Housing
- c Oil Out of Thermostat Housing and Returning to Engine
- d Oil Out of Thermostat Housing and Into Oil Cooler
- e Oil Out of Cooler and Into Thermostat Housing

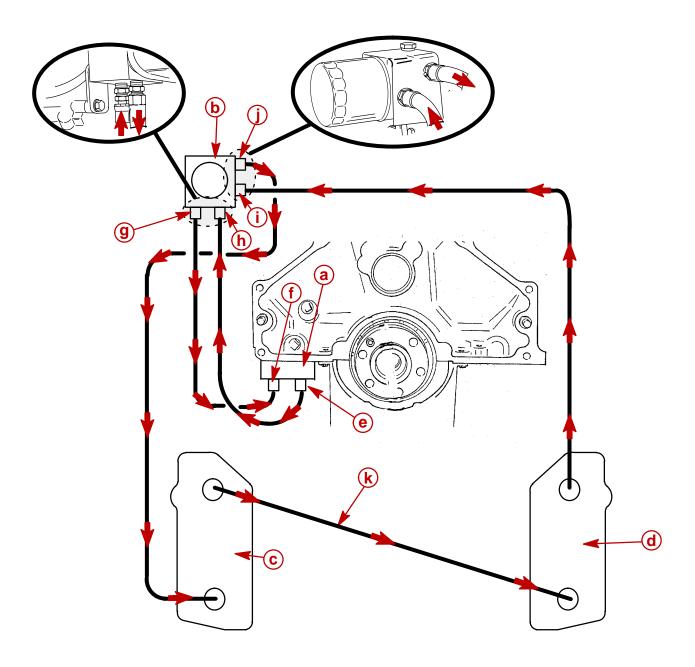
500 EFI



- a Engine Block Adaptor with Oil Thermostat
- **b** Remote Oil Filter
- c Engine Oil Cooler
- d Oil Out of Block Adaptor to Remote Filter
- e Oil from Remote Filter to Engine Block Adaptor
- f Oil Out of Block Adaptor to Engine Oil Cooler
- g Oil from Oil Cooler to Engine Block Adaptor

Page 2 of 3 OCTOBER 1998 98-7

900 SC



- a Engine Oil Adapter Housing
- **b** Remote Oil Filter & Thermostat Housing
- c Left Hand Oil Cooler
- d Right Hand Oil Cooler
- e Oil Out of Engine (Fitting Closest to Oil Pan)
- f Oil Returning to Engine from Thermostat Housing
- g Fitting on Bottom of Thermostat Housing Closest to Oil Filter
- h Fitting on Bottom of Thermostat Housing Closest to Engine Block
- Oil Into Thermostat Housing from RH Oil Cooler (Bottom Fitting Closest to Filter)
- j Oil Out of Thermostat Housing to LH Cooler (Top Fitting Closest to Engine Block)
- k Oil Out of LH Cooler to RH Oil Cooler

98-7 OCTOBER 1998 Page 3 of 3